

WALL FINISH PROFESSIONALS

TAIWAN . MALAYSIA . THAILAND



BRICK & STONE VENEER . TEXTURED PAINT . KASTPANEL . ECES . TEXTURE COATING . PEBBLE STONE COATING



suzuka.com.my

Photos of the products shown in this catalogue may vary in color due to lighting condition & printing. We suggest you examine actual product samples before ordering.


f suzuka.group | Hotline: +6012-258 7388







LINNEN-E1-2305





Strato: LINNEN

Linnen is designed to add depth, quality and character to any room, it creates a rich look that is also subtle and soft on the eyes. Not only does our texture paint add an aesthetic elemen to your walls, it also provides a practical benefit by hiding imperfections and flaws.

Made from high-quality materials, our texture paint is available in a range of colors, allowing you to achieve the perfect look for your space. Our paint is also easy to apply, making it the perfect choice for both professional painters and DIY enthusiasts.

Features

Crack Resistant



Low VOC & Odor



Formaldehyde & Lead Free



Green Choice, Water Based & Eco-friendly



Easy Application & DIY Friendly



Anti-chalking & Efflorescence



Easy Maintenance

Applicable on Ceiling



Easy to Touch Up



Matte Finishing




• INTERIOR USE ONLY
















▲ STL-905 Fog Grey
























▲ STL-910 Taupe Crepe

▲ STL-911 Rose Tint



APPLICATION TECHNIQUE

Preparation: - Cover the edges of surface that won't be painted by masking it with tape, paper or plastic.



APPLICATION VIDEO

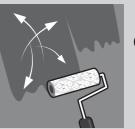


PRIMER

Roll 2 layers of primer on the entire surface. Allow 30 minutes to dry between the layers.

The primer can be diluted with maximum 5% of clean water)

Tool: Paint Roller



TEXTURE COAT

Texture Coat (First Layer)

Roll texture coat randomly on the surface. Ensure the whole surface is covered. Let dry.

Tool: Linnen Texture Roller



Texture Coat (Second Layer)

Roll texture coat randomly on the surface. Let dry.

Tool: Linnen Texture Roller

Tools:

IMPORTANT:

Color may vary on application technique & amount of material used.







PACKING **DATA**

1L	Primer
2 L	Texture Coat

Coverage (per set)

9 - 10 sqm (Application on Wall & Ceiling)

^{*} Linnen Texture Roller is sold separately